# Activity Sheet

Sign Up FREE at www.ToucanLearn.com for Lots More Fun Personalised Activities!

## Field of sheep

For this activity, you will need:

- Activity sheet (on paper)
- Child Safety Scissors
- Cotton wool
- Non-toxic glue
- Various materials to stick
- Wool

Take Care!

- Take care using scissors
- Protect all surfaces and clothing

1



Print the activity sheet and show your child all the different things that have been collected to give each sheep a different coat.

2



All sorts of things can be used for the sheep's coat: cotton wool balls, short lengths of wool, kitchen paper torn into strips, tissue paper torn into little pieces and rolled into balls.

### EYFS Learning Goals

Expressive Arts and Design

- Exploring and using media and materials

3



Cover each sheep with glue and stick on the various materials. When the glue is dry, ask your child which feels best? For the final sheep use all the leftover materials and see how he looks.

4

Sing the rhyme 'Baa, Baa, Black Sheep' with your child, replacing 'Black' as appropriate for each of your sheep.

Copyright © 2017 www.ToucanLearn.com and its licensors. All rights reserved.



Copyright © 2017 www.ToucanLearn.com and its licensors. All rights reserved.