Activity Sheet

Sign Up FREE at www.ToucanLearn.com for Lots More Fun Personalised Activities!

Wall alphabet

For this activity, you will need:

- Activity sheet (on paper)
- Blue tack
- Coloured pencils/crayons
- Scissors

Take Care!

- Check blue tack is safe on walls
- Supervise use of scissors

1



Print the Activity pages and look at each one with your child.

2

For each picture, say what it is and which letter it starts with. E.g. a for apple, b for balloon.

EYFS Learning Goals

Communication and Language

- Understanding

3

Look at a new picture each day and see if your child can remember the words from previous days. It doesn't matter at all if she doesn't get it right... its all good practice.

Copyright © 2019 www.ToucanLearn.com and its licensors. All rights reserved.



g

h

i

j

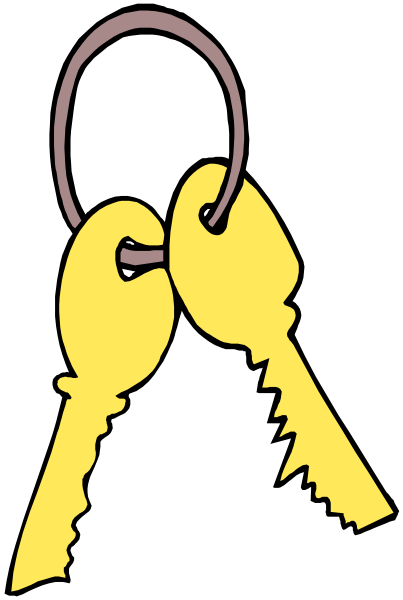

k

l

Copyright © 2019 www.ToucanLearn.com and its licensors. All rights reserved.



m



n



o

p

q

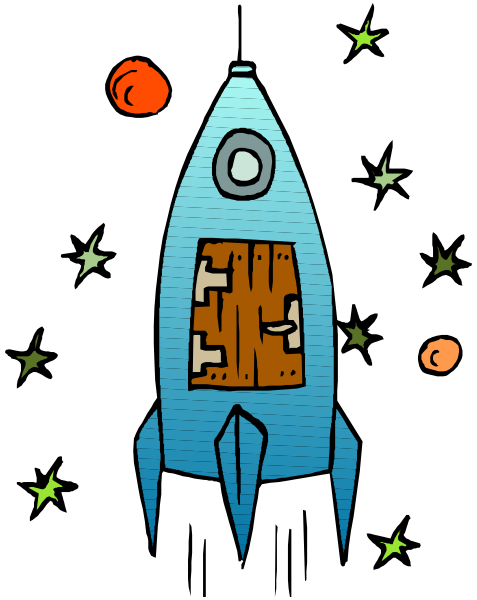

r

Copyright © 2019 www.ToucanLearn.com and its licensors. All rights reserved.









Copyright © 2019 www.ToucanLearn.com and its licensors. All rights reserved.